Seabirds on the CalCOFI/CCE-LTER Survey, Summer 2019 Data Report

William J. Sydeman, Principal Investigator Charlie Wright, Observer Sarah Ann Thompson, Analyst





101 H Street, Suite Q Petaluma, CA 94952 www.faralloninstitute.org

15 August 2019

Introduction

Seabird studies are an integral part of the California Cooperative Oceanic Fisheries Investigation (CalCOFI), California Current Ecosystem - Long-term Ecological Research (CCE-LTER), and Southern California Coastal Ocean Observing System (SCCOOS) programs. The seabird data are valuable for several reasons. First, information on seabird distribution and abundance provides an upper trophic level perspective which complements the lower trophic level plankton and hydrographic data collected by others. Second, estimates of seabird abundance, diversity, and distribution contribute to understanding the spatial ecology of the Southern California Bight and adjacent marine habitats (e.g., Santora et al. 2017), a region characterized by substantial temporal environmental heterogeneity and a major biogeographic boundary associated with Point Conception. Third, by extending our existing records (currently over 30 years and building; 1987—present) and coupling this information with long-term hydrographic and plankton data, seabird data contribute to understanding the effects of climate variability and change on the southern sector of the CCE (e.g., Veit et al. 1996, Hyrenbach and Veit 2003, Santora and Sydeman 2015, Sydeman et al. 2015). This data report summarizes observations made during the 2019 summer CalCOFI/CCE-LTER cruise. We present basic data on survey effort as well as summary information on seabird distribution and abundance.

Methods

Observations of seabirds are made continuously during daylight ship transits between oceanographic and plankton sampling stations. The observer, located on the bridge approximately 15 meters above sea level, uses hand-held binoculars to assist in the identification and enumeration of birds. The observer records all birds seen within a 300-meter strip transect to one side and front of the vessel while the ship is underway at > 5 knots. Observations are entered into a portable computer using the dedicated application "DLog"; the ship's position is automatically recorded periodically from an external GPS every 20 seconds. Each observation includes the species, the number of individuals observed, and their behavior (mostly "flying" or "sitting on the water"). Observation data are post-processed using standardized species codes, validation of positioning data, and binning of observations into along-track sections of 3 km in length. The data are then integrated into a survey database which includes data from 1987 to the present. These data are used to derive summary statistics.

Table 1. The following criteria were applied to the survey database to select data for the summary.

| Criteria | Value |
|-----------------------------|--------------------------------------|
| Behavior codes included | All values |
| Species categories included | Birds, Unidentified |
| Species categories excluded | Mammals, Fish, Excluded Species List |
| Year | 2019 |
| Month | All |
| Bin length | All bins $> 0.1 \text{ km}$ |
| Region | Lines 77-93 (core area only) |
| Season | Summer |

Taxa excluded from this data report were all mammals, fish, terrestrial birds, and most shorebirds except phalaropes, which are largely pelagic. Species density is calculated as the total number of individuals observed per species divided by the total area (km²) surveyed. Anomalies in density over time are shown for select species with warm- and cold-water biogeographic affinities, with the long-term mean for each species calculated based on data from summer 1987 through this year (summer 2019). For this report, we have defined species with warm-water affinity to include black-vented shearwater, Cook's petrel, and elegant tern (after Hyrenbach and Veit 2003). Cold-water affinity species included common murre, pink-footed shearwater, Sabine's gull, and sooty shearwater (Hyrenbach and Veit 2003).

Results

Only the "core" survey area (defined as the six lines 77–93) was surveyed on this cruise (see Figure 1); a summary of survey effort is shown in Table 2. Summarized species observations for all species in the core area are shown in Table 3 (see Appendix 1 for exclusions). A total of 15 days of survey effort covering 1,619 km (486 km²) of ocean habitat was tallied over the entire survey. Density over time for the selected seabird species (listed above) was calculated and is shown (as anomalies) in Figures 2 (warm-water affinity) and 3 (cold-water affinity), and for all seabird species (Figure 4).

There were several notable results for these species. Among warm-water species, there was the second highest recorded density of Cook's petrel in the summer (Figure 2). Elegant tern density was very near the long-term average, following a period of years of much higher densities (Figure 2). There is recent evidence that elegant terns are experiencing a range expansion northward into California from Baja California (Velarde et al. 2015), and our data generally support these observations despite this year's lower density compared to the last several years. Among cold-water affinity species, Sabine's gull had the highest density recorded (the same as in 1988) (Figure 3). Common murre density was also high, the second highest recorded following 2017 (Figure 3). Sooty shearwater density was very near the long-term average, following a period of high density in the previous summer survey (Figure 3). Density of all species was near average for the time series (Figure 4).

Table 2. Summary of survey effort and seabird statistics for the core area, summer 2019. All transects took place in the core area on this cruise.

| Summer 2019 | Core only |
|---|-----------------|
| Survey Vessel | RV Bold Horizon |
| Start Date | 7/11/2019 |
| End Date | 7/26/2019 |
| Number of Survey Days | 15 |
| Distance Surveyed (km) | 1,619 |
| Area Surveyed (km²) | 486 |
| Number of Bird Species | 41 |
| Overall Bird Density (per km ²) | 8.174 |
| Total Individuals Counted | 3,970 |

Figure 1. Transects sampled during the CalCOFI summer 2019 survey. All transects are within the core study area.

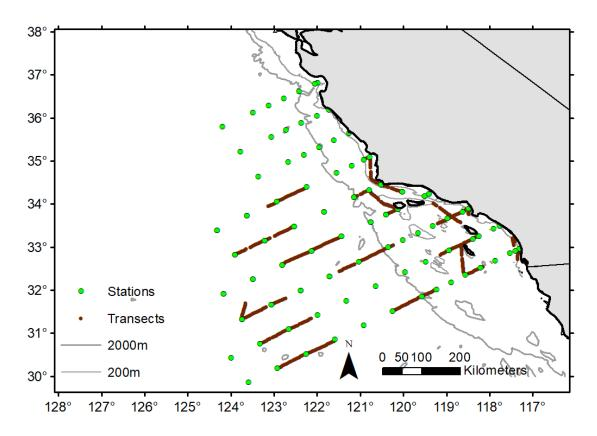


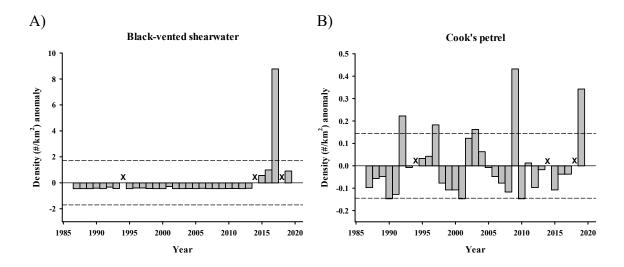
Table 3. Observations in summer 2019 by species in the core survey area. There were no observations outside of the core area during this survey. Cell values: total number of individuals (ind.) / number of observations per species (obs.) / species density (dens.) in individuals per km².

| Common Name | Scientific Name | Core only |
|--------------------------|-------------------------------------|------------------|
| American White Pelican | Pelecanus erythrorhynchos | |
| Ancient Murrelet | Synthliboramphus antiquus | |
| Arctic Loon | Gavia arctica | |
| Arctic Tern | Sterna paradisaea | 1/1/0 |
| Ashy Storm-Petrel | Oceanodroma homochroa | 7 / 6 / 0.01 |
| Black guillemot | Cepphus grylle | |
| Black Scoter | Melanitta nigra | |
| Black Storm-Petrel | Oceanodroma melania | 10 / 10 / 0.02 |
| Black-Footed Albatross | Phoebastria nigripes | 28 / 26 / 0.06 |
| Black-Legged Kittiwake | Rissa tridactyla | |
| Black-Vented Shearwater | Puffinus opisthomelas | 660 / 63 / 1.36 |
| Bonaparte's Gull | Larus philadelphia | |
| Brandt's Cormorant | Phalacrocorax penicillatus | 22 / 18 / 0.05 |
| Brant | Branta bernicla | |
| Brown Booby | Sula leucogaster | |
| Brown Noddy | Anous stolidus | |
| Brown Pelican | Pelecanus occidentalis | 14 / 12 / 0.03 |
| Buller's Shearwater | Puffinus bulleri | |
| California Gull | Larus californicus | 2/2/0 |
| Caspian Tern | Sterna caspia | |
| Cassin's Auklet | Ptychoramphus aleuticus | 68 / 28 / 0.14 |
| Clark's Grebe | Aechmophorus clarkii | |
| Common Loon | Gavia immer | |
| Common Murre | Uria aalge | 404 / 122 / 0.83 |
| Common Tern | Sterna hirundo | |
| Cook's Petrel | Pterodroma cookii | 239 / 104 / 0.49 |
| Craveri's Murrelet | Synthliboramphus craveri | 28 / 13 / 0.06 |
| Dark Shearwater | (species group) | |
| Dark-Rumped Petrel | Pterodroma phaeopygia sandwichensis | |
| Double-Crested Cormorant | Phalacrocorax auritus | |
| Eared Grebe | Podiceps nigricollis | |
| Elegant Tern | Sterna elegans | 60 / 24 / 0.12 |
| Flesh-Footed Shearwater | Puffinus carneipes | |
| Fork-Tailed Storm-Petrel | Oceanodroma furcata | |
| Forster's Tern | Sterna forsteri | |
| Franklin's Gull | Larus pipixcan | |
| Glaucous Gull | Larus hyperboreus | |
| Glaucous-Winged Gull | Larus glaucescens | |
| Guadalupe Murrelet | Synthliboramphus hypoleucus | 2/2/0 |
| Hawaiian Petrel | Pterodroma sandwichensis | 1/1/0 |
| Heermann's Gull | Larus heermanni | 10 / 9 / 0.02 |
| Herring Gull | Larus argentatus | |

| Horned Puffin | Fratercula corniculata | |
|-------------------------------|---------------------------|----------------|
| Hybrid Gull | (species group) | |
| Juan Fernandez Petrel | Pterodroma externa | |
| Kelp Gull | Larus dominicanus | |
| Kermadec Petrel | Pterodroma neglecta | |
| Laughing Gull | Larus atricilla | |
| Laysan Albatross | Phoebastria immutabilis | |
| Leach's Storm-Petrel | Oceanodroma leucorhoa | 34 / 32 / 0.07 |
| Least Storm-Petrel | Oceanodroma microsoma | 2/1/0 |
| Least Tern | Sterna antillarum | 4/3/0.01 |
| Long-Tailed Jaeger | Stercorarius longicaudus | 2/2/0 |
| Marbled Murrelet | Brachyramphus marmoratus | |
| Masked Booby | Sula dactylatra | |
| Mew Gull | Larus canus | |
| Mottled Petrel | Pterodroma inexpectata | |
| Murphy's Petrel | Pterodroma ultima | 1/1/0 |
| Northern Fulmar | Fulmarus glacialis | |
| Osprey | Pandion haliaetus | |
| Pacific Loon | Gavia pacifica | |
| Parakeet Auklet | Aethia psittacula | |
| Parasitic Jaeger | Stercorarius parasiticus | 1 / 1 / 0 |
| Parkinson's Petrel | Procellaria parkinsoni | |
| Pelagic Cormorant | Phalacrocorax pelagicus | 1 / 1 / 0 |
| Peregrine Falcon | Falco peregrinus | |
| Pigeon Guillemot | Cepphus columba | 6 / 5 / 0.01 |
| Pink-Footed Shearwater | Puffinus creatopus | 53 / 22 / 0.11 |
| Pomarine Jaeger | Stercorarius pomarinus | 1/1/0 |
| Red Phalarope | Phalaropus fulicaria | 19 / 10 / 0.04 |
| Red-Billed Tropicbird | Phaethon aethereus | 8 / 8 / 0.02 |
| Red-Footed Booby | Sula sula | |
| Red-Necked Grebe | Podiceps grisegena | |
| Red-Necked Phalarope | Phalaropus lobatus | 144 / 27 / 0.3 |
| Red-Tailed Tropicbird | Pheathon rubricauda | |
| Red-Throated Loon | Gavia stellata | |
| Rhinoceros Auklet | Cerorhinca monocerata | |
| Ring-Billed Gull | Larus delawarensis | |
| Royal Tern | Sterna maxima | 1 / 1 / 0 |
| Ruddy Turnstone | Arenaria interpres | |
| Sabine's Gull | Larus sabini | 20 / 9 / 0.04 |
| Scripps's murrelet | Synthliboramphus scrippsi | 9 / 7 / 0.02 |
| Short-Tailed / Slender-Billed | | |
| Shearwater | Puffinus tenuirostris | |
| Short-Tailed Albatross | Phoebastria albatrus | |
| Solander's Petrel | Pterodroma solandri | |
| Sooty Shearwater | Puffinus griseus | 1944 / 137 / 4 |
| South Polar Skua | Stercorarius maccormicki | |
| Stejneger's Petrel | Pterodroma longirostris | |
| Surf Scoter | Melanitta perspicillata | |

| Thayer's Gull | Larus thayeri | |
|---------------------------------------|-----------------------------|-----------------|
| Townsend's Storm-Petrel | Oceanodroma socorroensis | 2/2/0 |
| Tufted Puffin | Fratercula cirrhata | |
| Unidentified Albatross | (species group) | |
| Unidentified Auklet | (species group) | |
| Unidentified Cormorant | (species group) | |
| Unidentified Duck | (species group) | |
| Unidentified Grebe | (species group) | |
| Unidentified Gull | (species group) | |
| Unidentified Jaeger | (species group) | |
| Unidentified Large Alcid | (species group) | |
| Unidentified Leach's Storm- Petrel | (species group) | 5 / 5 / 0.01 |
| Unidentified Loon | (species group) | |
| Unidentified Murre | (species group) | |
| Unidentified Petrel | (species group) | |
| Unidentified Phalarope | (species group) | 5 / 2 / 0.01 |
| Unidentified Procellarid | (species group) | |
| Unidentified Shearwater | (species group) | 1 / 1 / 0 |
| Unidentified Skua | (species group) | |
| Unidentified Small Alcid | (species group) | 1 / 1 / 0 |
| Unidentified Storm-Petrel | (species group) | 15 / 14 / 0.03 |
| Unidentified Tern | (species group) | |
| Unidentified Tropicbird | (species group) | |
| Wedge-Rumped Storm-Petrel | Oceanodroma tethys | |
| Wedge-Tailed Shearwater | Puffinus pacificus | |
| Western Grebe | Aechmophorus occidentalis | |
| Western Gull | Larus occidentalis | 115 / 81 / 0.24 |
| Wilson's Storm-Petrel | Oceanites oceanicus | |
| Xantus's / Craveri's Murrelet | (species group) | 20 / 10 / 0.04 |
| Xantus's Murrelet | Synthliboramphus hypoleucus | |

Figure 2. Density (expressed as anomalies) over time from summer surveys for species with warm-water affinity, core survey area, 1987–2019. A) black-vented shearwater, B) Cook's petrel, and C) elegant tern. The dashed lines indicate ± 1 s.d. of the long-term mean, and 'x' indicates years when no summer survey was conducted. Density for elegant tern in 2019 was very close to the long-term average and the bar may be difficult to see.



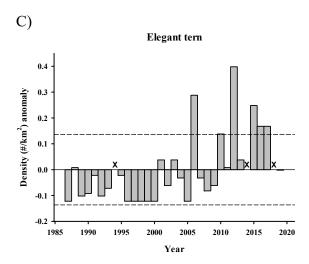


Figure 3. Density (expressed as anomalies) over time in the summer for species with cold-water affinities, core area only, 1987–2019. A) common murre, B) pink-footed shearwater, C) Sabine's gull, and D) sooty shearwater. The dashed lines indicate ± 1 s.d. of the long-term mean, and 'x' indicates years when no summer survey was conducted. Density for sooty shearwater in 2019 was very close to the long-term average and the bar may be difficult to see.

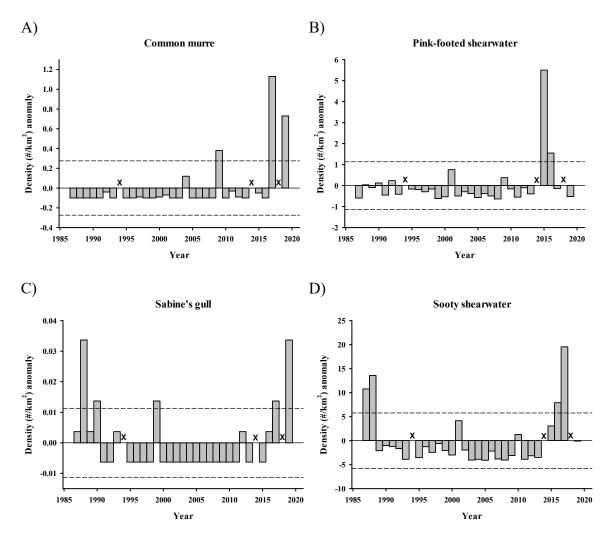
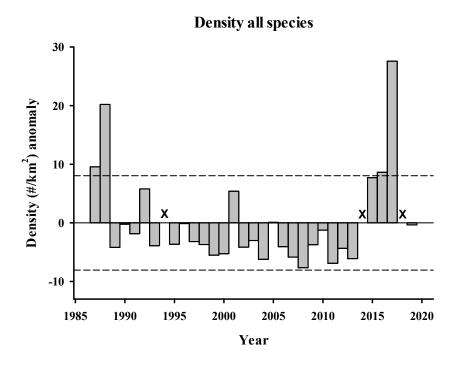


Figure 4. Density (expressed as anomalies) over time in the summer for all species in the core area only, 1987-2019. The dashed lines indicate ± 1 s.d. of the long-term mean, and 'x' indicates years when no summer survey was conducted.



List of References

Hyrenbach, D.K., and R.R. Veit. 2003. Ocean warming and seabird communities of the Southern California Current System (1987–98): response at multiple temporal scales. Deep-Sea Research Part II 50:2537–2565.

Santora, J.A. and W.J. Sydeman. 2015. Persistence of hotspots and variability of seabird species richness and abundance in the southern California Current. Ecosphere 6:214.

Santora, J.A., W.J. Sydeman, I.D. Schroeder, J.C. Field, R.R. Miller, and B.K. Wells. 2017. Persistence of trophic hotspots and relation to human impacts within an upwelling marine ecosystem. Ecological Applications 27:560–574.

Sydeman, W.J., S.A. Thompson, J.A. Santora, J.A. Koslow, R. Goericke, and M.D. Ohman. 2015. Climate-ecosystem change off southern California: Time-dependent seabird predator-prey numerical responses. Deep-Sea Research Part II 112:158–170.

Veit, R.R., P. Pyle, and J.A. McGowan. 1996. Ocean warming and long-term change in pelagic bird abundance within the California Current System. Marine Ecology Progress Series 139:11–18.

Velarde, E., E. Ezcurra, M.H. Horn, and R.T. Patton. 2015. Warm oceanographic anomalies and fishing pressure drive seabird nesting north. Science Advances 1:e1400210.

Cover photo: Nazca booby, photo by Charlie Wright.

Appendix 1. List of bird species excluded from this summary. These species may or may not have been observed during the survey.

| Common Name | Scientific Name |
|-----------------------------|-----------------------------------|
| American Coot | Fulica americana |
| Black Oystercatcher | Haematopus bachmani |
| Black Skimmer | Rynchops niger |
| Black Tern | Chlidonias niger |
| Black Turnstone | Arenaria melanocephala |
| Black-throated gray warbler | Setophaga nigrescens |
| Brewer's Sparrow | Spizella breweri |
| Brown-headed cowbird | Molothrus ater |
| Bufflehead | Bucephala albeola |
| Chapman's Storm-Petrel | Oceanodroma leucorhoa chapmani |
| Eurasian collared dove | Streptopelia decaocto |
| European Starling | Sturnus vulgaris |
| Great Blue Heron | Ardea herodias |
| Great Egret | Ardea alba |
| Green Heron | Butorides virescens |
| Least Sandpiper | Calidris minutilla |
| Long-billed Curlew | Numenius americanus |
| Long-billed Dowitcher | Limnodromus scolopaceus |
| Mallard Duck | Anas platyrhynchos |
| Marbled Godwit | Limosa fedoa |
| Mourning Dove | Zenaida macroura |
| Red-Breasted Merganser | Mergus serrator |
| Ruddy Duck | Oxyura jamaicensis |
| Sanderling | Calidris alba |
| Savannah sparrow | Passerculus sandwichensis |
| Snow Goose | Chen caerulescens |
| Snowy Egret | Egretta thula |
| Townsend's warbler | Setophaga townsendi |
| Unidentified Bird | (species group) |
| Unidentified Dowitcher | |
| Unidentified Goose | (species group) |
| Unidentified Hummingbird | (species group) |
| Unidentified Passerine | (species group) |
| Unidentified raptor | (species group) |
| Unidentified Shorebird | (species group) |
| Wandering tattler | Tringa incana |
| Western Sandpiper | Calidris mauri |
| Whimbrel | Numenius phaeopus |
| White-Winged Scoter | Melanitta fusca |
| Willet | Catoptrophorus semipalmatus |
| Wilson's warbler | Cardellina pusilla |
| Yellow-Rumped Warbler | Dendroica coronata |